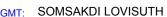


## MONTHLY MEMBERSHIP PROGRESS REPORT

District 310 D

Results as of: 2/28/2015

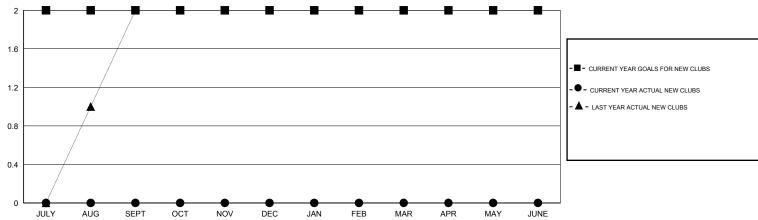


## LOCATION THAILAND

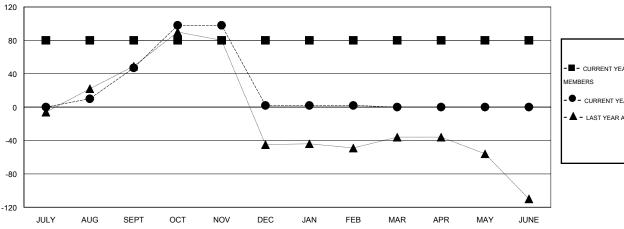
GMT CA 5

Clubs					Members				
	RESUL	TS FOR 2014-2015				RESU	LTS FOR 2014-2015		
QUARTER	NEW CLUB GOAL	NEW CLUBS	DROPPED CLUBS	NET GAIN/LOSS	QUARTER	NEW MEMBER GOAL	CHARTER AND NEW MEMBERS ADDED	DROPPED MEMBERS	NET GAIN/LOSS
JULY/AUG/SEPT	2	0	0	0	JULY/AUG/SEPT	80	50	3	47
OCT/NOV/DEC	0	0	0	0	OCT/NOV/DEC	0	53	98	-45
JAN/FEB/MAR	0	0	0	0	JAN/FEB/MAR	0	0	0	0
APR/MAY/JUNE	0	0	0	0	APR/MAY/JUNE	0	0	0	0





## GOALS AND ACTUAL MEMBERS CUMULATIVE



<b>=</b> - c	CURRENT YEAR GOALS FOR NEW
IEMBE	RS

CURRENT YEAR ACTUAL MEMBERS

- LAST YEAR ACTUAL MEMBERS

DROPPED CLUBS: 0	
DROPPED MEMBERS	
DECEASED	4
CLUB CANCELLED	0
OTHER	97
TOTAL	101

23 CLUBS OF 64 ADDED 1 OR MORE	GENDER DISTRIBUTION			
NEW MEMBERS	MALE FEMALE	1,054 (69.39%) 465 (30.61%)		

**CLICK HERE FOR HEALTH** FAMILY UNIT MEMBERS ASSESSMENT DATA HEAD OF HOUSEHOLD

NON-HEAD OF HOUSEHOLD

2